


NEWLAND PARK CHALFONT ST. GILES

YOUR LOCAL AREA GUIDE

'Le

oc

A world of character and charm, set amongst magical scenery and a welcoming community.



Your life at Newland Park

Newland Park presents a truly unique and unparalleled lifestyle opportunity. Whether you seek the rustic charm of the countryside, a peaceful retreat with seamless city access or a close-knit, welcoming community, Newland Park offers it all.

Imagine a home nestled amidst picturesque villages and rolling hills, where you're surrounded by nature's beauty, lush woodlands, vibrant wildlife and scenic walking trails.

Indulge in a diverse array of dining and drinking options, and experience the tranquillity of country living. Nearby towns offer a vast range of amenities, from shopping and boutique stores to fitness centres and essential services, ensuring everything you need is within easy reach. Yet, the vibrancy of the city is just 30 minutes away.

At Newland Park, you can live the life you have always dreamed of.



The Chiltern way of life









Jou've arrived in the Chalfonts

This collection of charming villages in the Chiltern Hills landscape bursts with old-school character and picturesque landscapes, making it one of the most desirable areas to live in the UK.

"Being situated in the heart of the Chiltern Hills and living amongst ample greenery is a truly breath-taking opportunity, there really is so much to see and admire the moment you step outside the front door."

(Ain May

NEWLAND PARK RESIDENT







Chalfont St Giles

MINUTES

One of England's best kept villages, with its own primary school, independent stores and pubs centred around the village green. It's also home to the writer <u>John Milton</u>, where he eventually completed his epic masterpiece Paradise Lost.

Little Chalfont

8 MINUTES

On the edge of the Chess Valley, Little Chalfont boasts its own tube and rail station (Metropolitan and Chilterns Line) with direct access into Central London. The village has a busy shopping parade and hosts a monthly farmers market.

Chalfont St Peter

10 MINUTES

Described as the gateway to the Chiltern Hills, Chalfont St Peter is home to variety of restaurants, pubs and shops, including a M&S Foodhall, as well as holding the annual <u>Feast</u> of <u>St Peter</u> showcasing local talent and fresh produce.

Village Life

Living in Chalfont St Giles is like discovering a hidden gem. Everything you need for daily life is just minutes away, from fresh, local produce and every day essentials to delightful lunch spots and exceptional dining experiences. At Newland Park, convenience and quality are always within reach.

Living in Chalfont St Giles Everyday essentials close by



Nomadic Dinners WOODLAND DINING EXPERIENCES Gorelands Lane, Chalfont St Giles, HP8 4HG **3 MINUTES**



Rowan Garden Centre INDEPENDENT GARDEN CENTRE & CAFÉ Gorelands Lane, Chalfont St Giles, HP8 4AB



INDEPENDENT CAFÉ AND DELI 4A The Green, Chalfont St Giles, HP8 4QF **5 MINUTES**



Co-op Food

SUPERMARKET 12 High Street, Chalfont St Giles, HP8 4QA 4 MINUTES



Merlin's Cave FINE ALES & TRADITIONAL PUB FOOD The Village Green, High Street, Chalfont St Giles, HP8 4QF 4 MINUTES

St Giles Fruit & Veg

GREENGROCERS 5 High Street, Chalfont St Giles HP8 4QH **5 MINUTES**







Stratton Bakery

VILLAGE BAKERS High Street, Chalfont St Giles, HP8 4QH **5 MINUTES**



Warner Butchers

FRESHLY PREPARED MEAT High Street, Chalfont St Giles, HP8 4QH **5 MINUTES**



Post Office

ROYAL MAIL SERVICES Chalfont House, Chalfont St Giles, HP8 4QD **5 MINUTES**



St Giles Surgery

GP SURGERY Town Field Lane, Chalfont St Giles, HP8 4QG 6 MINUTES



Playing Fields

LOCAL TENNIS, FOOTBALL & CRICKET CLUBS Off Bowstridge Lane, Chalfont St Giles, HP8 4QU **6 MINUTES**



White Hart

COUNTRY PUB Three Households, Chalfont St Giles, HP8 4LP **8 MINUTES**

≲

Local highlights



1 Nomadic Dinners Woodland dining experiences

> Merlin's Cave Village pub and restaurant

The Lytton Fine dining at Audley Dene

Yaprak Turkish Restaurant

The Jolly Farmer Modern pub serving seasonal menus

The Three Oaks Award-winning gastropub

1269 Restaurant Contemporary dining at Crowne Plaza Hotel

Luna Cucina Italiana Traditional Italian restaurant

The Stag Rustic-chic gastropub

The Bank Modern Indian cuisine

Efes Wine & Tapas Bar Spanish tapas and Turkish meze

Bedford Arms Hotel Country pub serving seasonal dishes

The Ivy House Old English inn serving seasonal food

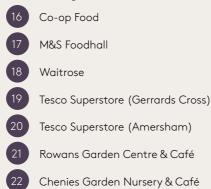
Pluma Spanish restaurant

15

The Jolly Cricketers Village pub







Places of Interest

 Chiltern Open Air Museum Immersive museum of historic buildings
Milton's Cottage Former home of the writer John Milton

5 Chorleywood Common Nature reserve with trails and wood sculptures

26 Chenies Manor House Historic country estate with garden and maze

Entertainment & Peisure

Vache Baroque Baroque-era music and drama events

28 Chilterns Lifestyle Centre Leisure centre with pool

(9) Chalfont St Giles Cricket Club Local club with senior and junior teams

Chalfont St Peter Tennis Club Tennis and pickleball courts

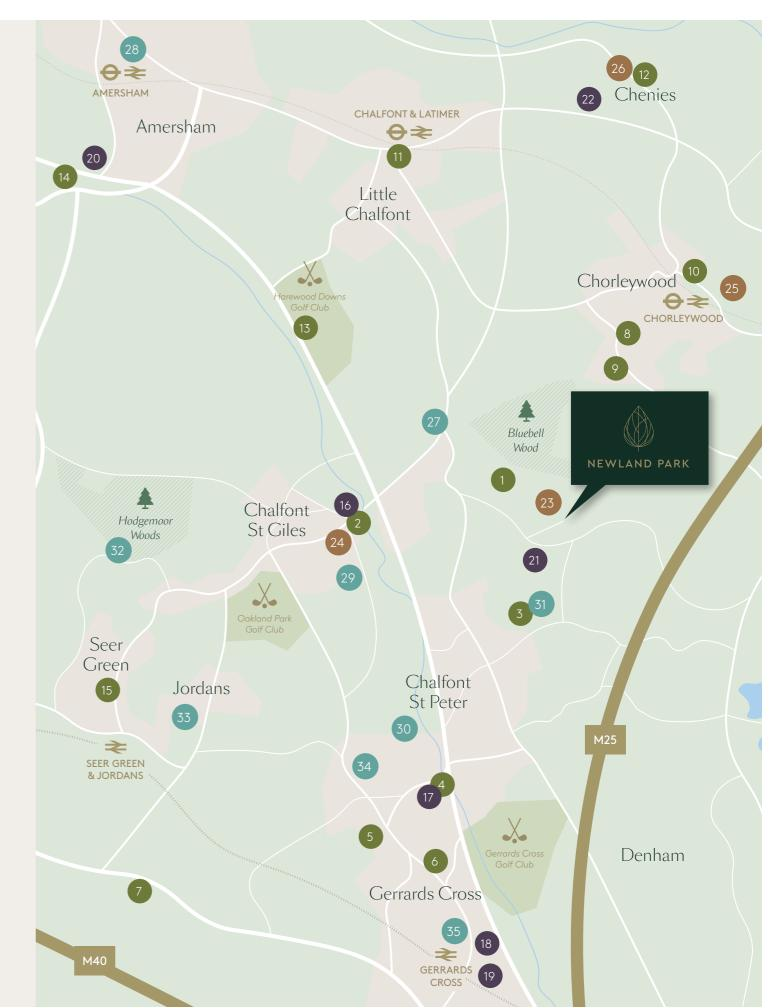
Bodhi Tree Spa at Audley Club Spa and luxury health and leisure club

2 Aescwood Farm Children's Riding School Indoor and outdoor riding lessons

33 Jordans Picture House Community cinema

Chalfont Leisure Centre State-of-the-art gym and pool

Everyman Cinema Boutique luxury cinema



NEWLAND PARK

Cycling

Chilterns cycleway Discover historic villages, country pubs and market towns on this 170 mile circular route around the Chilterns National Landscape.



Relax & unwind Wide open spaces to explore and enjoy

Outside of Newland Park you are surrounded by unspoilt countryside, providing a perfect backdrop to your new home. Take a walk through numerous pathways and waterside walks, or if you're after something more energetic then cycle routes and bridleways are aplenty.



Riding

heritage area of

10 MINUTES

Hodgemoor Woods

Two official bridleways

run through the natural

Hodgemoor's 250 acre

permissive riding trails.

wood, using a network of



Golf

The Buckinghamshire

A stunning championship 18-hole golf course and world-class private members' club, nestled on the banks of the River Colne.

16 MINUTES





Walking

Chess Valley

A landscape rich in wildlife, with a long and fascinating history passing some of the most attractive countryside in the Chilterns.

17 MINUTES

The Lytton

Set in Audley Chalfont Dene, in Chalfont St Peter, The Lytton restaurant is a unique location where you can enjoy modern, seasonal cuisine in a peaceful, lavish setting.

Rickmansworth Lane, Chalfont St Peter, SL9 OLX **6 MINUTES**

Dine out in style

Tantalising global cuisines

Over 20 country pubs within a 3 mile radius of Newland Park

A wide range of UK and international cuisines close by

Traditional afternoon teas and chic cafés in every direction



Sophisticated all-day dining with a long, classic bar serving seasonal British fare & afternoon tea.

66-68 High St, Marlow SL7 1AH

Worth mentioning

TURKISH RESTAURANT High Street, Chalfont St Peter, SL9 9QL **8 MINUTES**

The Three Oaks AWARD-WINNING GASTRO PUB Austenwood Lane, Chalfont St Peter, SL9 8NL **10 MINUTES**

Travel times by car are sourced from Google Maps taken from Newland Park.





Bedford Arms Hotel

A historic country pub and hotel in Chenies, serving classic British cuisine using locally sourced ingredients. Set within in a cosy countryside setting, the Bedford Arms is a local favourite for Sunday roasts.

Chenies, Hertfordshire, WD3 6EQ 12 MINUTES



The lvy

30 MINUTES

Pluma SPANISH TAPAS RESTAURANT High Street, Amersham HP7 0DJ 12 MINUTES

Crazy Bear **RESTAURANT & BAR** Wycombe End, Beaconsfield HP9 1LX **15 MINUTES**

Set on the banks of the River Thames, Marlow is a vibrant Georgian market town with independent shops, cafés and bistros including <u>The Hand &</u> <u>Flowers</u>, the first gastropub to hold two Michelin stars. The town also has a strong association with rowing with the <u>Marlow Town Regatta and</u> <u>Festival</u> held every year featuring boat races and family fun.

30 MINUTES

Perfect for messing about on the river





Popcorn and prosecco.

Everyman at Gerrards Cross

With its proximity to Pinewood Studios, Gerrards Cross has been a hotbed for celebrity lifestyles, and over the years, has earned the nickname 'mini-Hollywood', complemented elegantly by the luxurious <u>Everyman Cinema</u> showcasing blockbuster movies and arthouse films daily. 11 MINUTES

Beyond your doorstep Getatand explore!



Local food & drink

<u>Cooper's Markets</u> An artisan showcase for the best in food and drink produces in and around The Chilterns. The markets take place monthly in Gerrards Cross, Great Missenden and Old Amersham.

Quintessential village

Amersham Old Town

A charming town full of character blending heritage buildings with modern boutique stores, award-winning restaurants, country pubs and independent cafés.

13 MINUTES



Fitfora king...

The Windsor Long Walk

A perfect location for exercise this tree-lined avenue and deer park stretches almost 2.5 miles down to the royal residence of <u>Windsor Castle</u>, the oldest and largest occupied castle in the world. **35 MINUTES**



Old Beaconsfield

The Old Town offers a wide range of traditional coaching inns and restaurants including <u>Crazy Bear</u>, <u>Brasserie Blanc</u> and <u>Giggling Squid</u>. Nearby in New Beaconsfield is the ever-popular <u>Bekonscot Model Village and Railway</u>. 20 MINUTES

Amodel way of life



Great futures

Highly regarded schools in a class of their own



Chalfont St Giles Village School

The local nursery and primary school in the heart of the village is mixed gender and offers values based education centred upon nurturing principles.

School Lane, Chalfont St Giles, HP8 4JJ

1.4 MILES



Dr Challoner's High School (for Girls)

A leading selective grammar school for girls between the ages of 11 and 18 with a strong tradition of academic excellence, consistently placing in the top 30 in state school examination league tables.

Cokes Lane, Little Chalfont, HP7 9QB 2.6 MILES



Royal Masonic School for Girls

The Royal Masonic School for Girls is a private school in Rickmansworth, Hertfordshire, England, with day and boarding pupils providing education to girls aged 2 to 18.

Rickmansworth Park, Rickmansworth WD3 4HF 2.8 MILES



Dr Challoner's Grammar School (for Boys)

Selective grammar school for boys aged 11–18 with co-educational Sixth Form. Consistently placed among the top 50 state schools in Britain.

Chesham Road, Amersham, HP6 5HA

4.1 MILES



Maltman's Green School

Independent prep day school for girls (Ages 2-11), established for over 100 years and a recent finalist in the Independent Schools of the Year Awards.

Maltmans Lane, Chalfont St Peter, SL9 8RR 2.7 MILES



Berkhamsted School

A family of leading independent schools offering high quality education, including a day nursery, prep school and sixth form.

Kings Road, Berkhamsted HP4 3BG GIRLS SCHOOL / 8.5 MILES

Castle Street, Berkhamsted HP4 2BB BOYS SCHOOL / 8.7 MILES

And there's more ...

The Russell School

STATE PRIMARY SCHOOL Boys & Girls aged 3 – 11 Chorleywood

1.4 MILES

Charlotte House Preparatory School for Girls

NURSERY & PREP SCHOOL Girls aged 3 – 11 Rickmansworth 2.6 MILES

Thorpe House School

INDEPENDENT BOYS SCHOOL Boys aged 3 – 11 Gerrards Cross

2.7 MILES

St Mary's School

INDEPENDENT DAY SCHOOL

Girls aged 3 – 18 Gerrards Cross 2.8 MILES

Royal Grammar School

STATE SELECTIVE DAY & BOARDING SCHOOL Boys aged 11 – 19 High Wycombe 8.5 MILES

Wycombe Abbey

BOARDING & DAY SCHOOL Girls aged 11 – 18 High Wycombe 9.1 MILES

Wonderfully connected

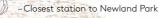
Though tucked away from the hustle and bustle, Newland Park remains effortlessly connected to major transport links by road, rail, and air. It truly provides the best of both worlds, offering tranquillity without sacrificing convenience.



- \ominus CHALFONT & LATIMER 嵀
- \varTheta CHORLEYWOOD 嵀
- WEMBLEY PARK
- ➡ FINCHLEY ROAD
- BAKER STREET
- 🔶 KING'S CROSS ST PANCRAS 嵀
- \varTheta moorgate 嵀
- \varTheta LIVERPOOL STREET 嵀



- BIRMINGHAM MOOR STREET
- ➡ STRATFORD-UPON-AVON
- ➡ BICESTER VILLAGE
- ➡ BEACONSFIELD
- ★ GERRARDS CROSS ())
- ★ WEMBLEY STADIUM





Your private courtesy coach

Newland Park residents enjoy exclusive access to a private courtesy coach for a convenient 9-minute ride to and from Chalfont & Latimer train station. Operating on a fixed schedule every weekday morning and evening, the coach departs from Newland Park and arrives at the station entrance, ensuring a smooth and comfortable start or end to the day.

Retail therapy

Easy reach of vibrant shopping hubs

"There really is so much to see and admire the moment you step outside the front door."

Pinda Jones

NEWLAND PARK RESIDENT

Rural life doesn't have to mean you have to lose out. From Newland Park you're still close to some serious shopping destinations.





Atria Shopping Centre WATFORD Hertfordshire's top shopping destination for shopping, dining and leisure. 22 MINUTES

Eden Shopping Centre HIGH WYCOMBE Covered shopping mall with over 100 retailers in the heart of High Wycombe. 24 MINUTES





Westfield London

LONDON

35 MINUTES

London's premier shopping destination for fashion and leisure.

LONDON Popular large indoor shopping centre in North London with free parking.

Brent Cross

35 MINUTES

Stay local for those everyday needs

M&S -FOOD-

High Street,

Chalfont St Peter, SL9 9QQ 7 MINUTES

Station Road, Gerrards Cross SL9 8ES 10 MINUTES

WAITROSE

& PARTNERS



Windsor Royal

WINDSOR

Elegant shopping arcade and cafés set within a former railway station **32 MINUTES**



Shopping Centre



Bicester Village

BICESTER

Oxfordshire's premium designer outlet shopping village. **50 MINUTES**



Packhorse Road, Gerrards Cross SL9 8ER 11 MINUTES

John Lewis

Holmers Farm Way, High Wycombe HP12 4NW 26 MINUTES



Dour exclusive luxury spa, health and fitness resort

David Lloyd Clubs, Europe's leading health and wellness group, is bringing a state-of-the-art facility to Newland Park in Chalfont St. Giles.

The brand-new club will offer world-class health, fitness, racquets and spa facilities and is certain to become a popular leisure destination for residents of Newland Park.*

The centrepiece of the Newland Park Club will be the 100+ station gym, a collection of stunning indoor and outdoor heated swimming pools and multiple padel and tennis courts.

The indoor spa and spa garden will provide the ultimate place to relax, recharge and rejuvenate with indoor and outdoor hydrotherapy pools, heated relaxation beds, a Himalayan salt sauna, fire and ice experience room and rainforest experience shower. The Clubroom will give residents a comfortable space to enjoy socialising and relaxing with family and friends with freshly cooked food and drinks.

A business area will provide the perfect alternative to working from home. Plus, an outdoor patio area will offer a space for outdoor dining and drinking on warmer days and evenings.



*Correct at the time of going to print. Anticipated opening of David Lloyd at Newland Park is late 2025 early 2026 Images are indicative.



Stuart Caswell

DAVID LLOYD CLUBS







NEWLAND PARK CHALFONT ST. GILES

<u>newlandpark.com</u> 01494 50 63 64

SALES & MARKETING SUITE

Newland Park Chalfont St Giles Buckinghamshire HP8 4AB



Whilst every care has been taken to ensure accuracy these particulars do not constitute part of any offer or contract and the right to change plans, specifications and materials is reserved. All measurements are given as a guide only. No liability can be accepted for any errors arising there from. No responsibility is taken for any other error, omission, or mis-statements in these particulars. Neither the vendor nor its agents make or give, whether in these particulars during the negotiations or otherwise any representation or warranty in relation to this property. Specifications for this development may not include fixtures, fittings and finishings shown in the photographs and illustrations which are indicative only.

Design by Fresh Lemon.